HEAT TRACING RTD SENSORS WITH REPLACEABLE ELEMENTS

How to build a part number:

To order an Applied Sensor Technologies temperature sensor, select the requirements for the categories listed below and fill in the corresponding boxes with your selection. Don't see exactly what you need? Give us a call!

STYLE	TRANSFER PAD

ASSEMBLY STYLE

T1804 – Heat trace RTD with replaceable element; cast aluminum head with ceramic terminal block and 1/2" NPT conduit connection; head conforms to NEMA 4 requirements; sheath is stainless steel with 90° bend, 0.375" O.D. with pad for mounting to pipe.

T1804X – Similar to T1804, except explosion-proof terminal head and sealed pad; head approved for Class 1, Div. 1, Groups C & D.

T1844 – Similar to T1804, except terminal head is polycarbonate; conforms to NEMA 4X requirements; 6 knock-outs for wiring.

T1855 – Similar to T1804, except dual three-wire RTD elements; cast iron head with epoxy coating conforms to NEMA 4X requirements.

HEAT TRANSFER PAD CURVE (to fit nominal pipe size)

F - Flat pad

5 – 0.50"

7 - 0.75"

10 – 1"

15 - 1.5" **20** - 2"

30 – 3"

40 – 4"

60 – 6"

80 – 8"

NOTES:

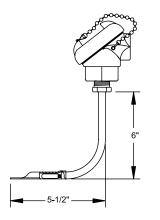
- TEMPERATURE RANGE minimum and maximum operating temperatures -45 to 482°C (-50 to 900°F)
- SHEATH LENGTH 5-3/4" or 6" length from pipe to fitting standard (consult AST for additional lengths)
- ELEMENT 3-wire, platinum RTD, Class B, 100 ohms at 0°C (±0.12%); DIN 0.00385

REPLACEMENT RTD SUBASSEMBLIES:

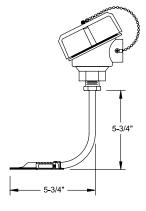
T1805 – for T1804 and T1844 (single element)

T1805D – for T1855 (dual element)

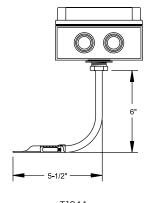
T2588 – for T1804X (single element)







T1804X



T1844