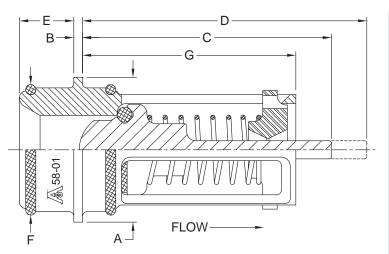


The **3-A SANITARY (3S)** valve is an electropolished 316/316L stainless steel check valve with a standard 32 Ra or better finish (consult the factory for finer finish availability) for use in new or existing sanitary systems. This valve's design seals on the ID of sanitary ferrules with 3-A specified materials. The valve seals inside fittings such as Alfa Laval Inc. Bevel Seat and Tri-Clamp<sup>®</sup>, Waukesha Cherry-Burrell<sup>®</sup> Q-Line and S-Line and others with ID dimensions equal to the "F" dimensions listed below (ferrules not included). This valve is designed to be easily disassembled and cleaned. Spare parts are also available. The compact design fits inside a single set of ferrules and requires no additional space in the line. The insert design makes it extremely economical when compared to full-bodied valves. The 3S valve can be used as a check valve or vacuum breaker. Please use "V" special option when ordering as a vacuum breaker. The standard spring material is 316 SS. Consult factory for additional options.



Note:	USP	Class	VI o	-rings	can	be	supplied	with	certification.	
-------	-----	-------	------	--------	-----	----	----------	------	----------------	--

Body Material 4	Line Size	Non-Shock Pressure-Temperature Rating <b>G</b>			
316/316L Stainless	1"	1000 PSIG @ 100°F			
Steel (SS)	1-1/2" - 4"	725 PSIG @ 100°F			

Line Size	Size Code	A	В	C <b>()</b>	D 🕖	E	F 🚯	G	Orifice Diameter
1	Н	1	1/16	1.72	2.16	0.38	0.870	1.47	0.476
1-1/2	J	1-1/2	1/16	2.53	3.47	0.38	1.370	2.18	0.890
2	K	2	1/16	3.03	4.13	0.47	1.870	2.59	1.135
2-1/2	L	2-1/2	1/16	3.28	4.59	0.47	2.370	2.85	1.595
3	М	3	1/16	4.59	5.53	0.47	2.870	3.36	2.150
4	Ν	4	1/16	4.75	6.69	0.47	3.834	4.02	2.699

Maximum nominal dimension for valve closed.

**2**Maximum nominal dimension for a fully open valve.

• Valves are designed to function with fittings having these internal diameters.(±0.005)

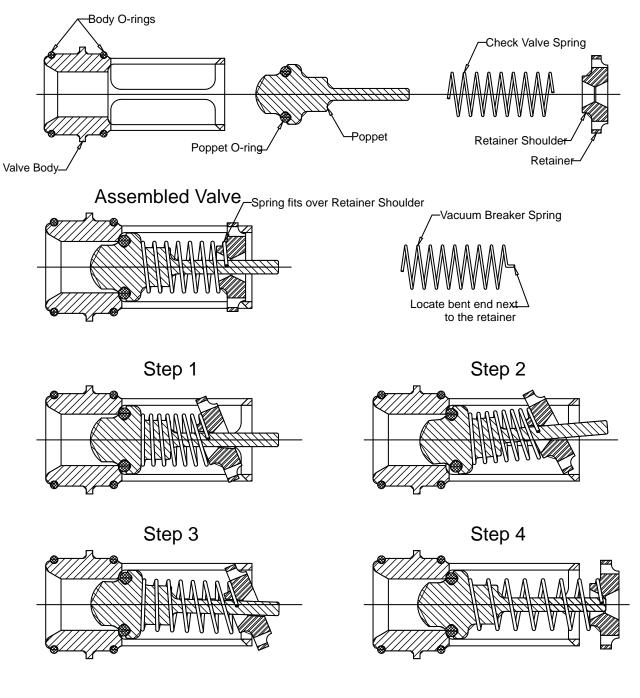
• Consult the factory for applications where higher pressure or temperature is expected.

Note: 30 PSI is the maximum recommended pressure drop.

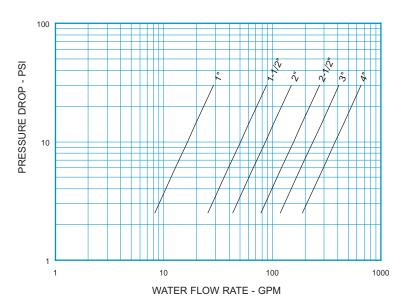
<sup>•</sup>See page 53 for material grade information.

## **Disassembly For Cleaning Instructions**

To disassemble the 3-A Sanitary valve, start by depressing one side of the retainer as shown in Step 1. With one side of the retainer tipped, rotate the stem of the poppet and remove the retainer as shown in Steps 2, 3 and 4. To reassemble the valve reverse the process. Consult the factory for information on trim kits, o-ring kits, or individual spare parts.



3-A Sanitary For Water at 72°F

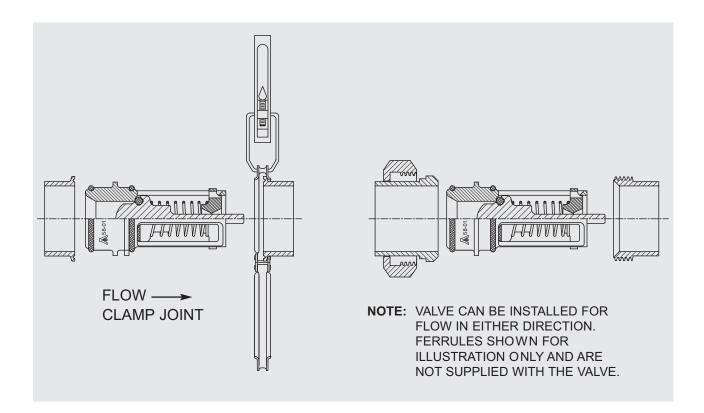


**Note:** All flow curves and Cv values presume the valves are fully open with 1/2 PSI cracking pressure springs. Consult the factory for more information.

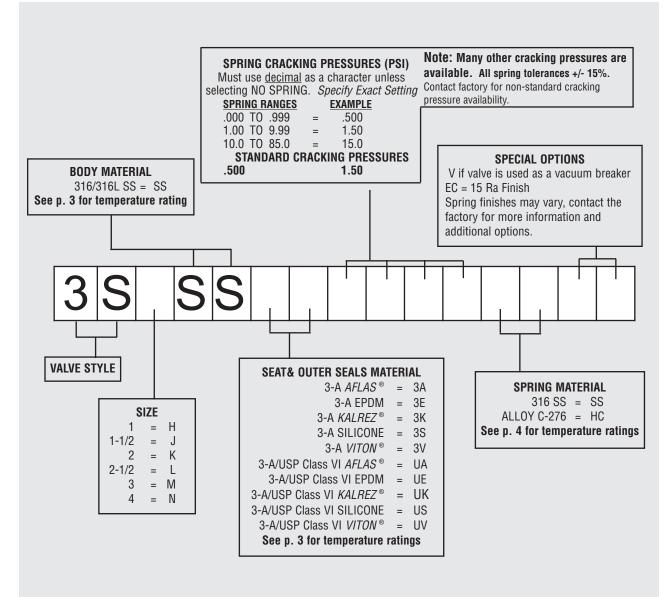
STYLE 3S C <sub>V</sub> VALUES & VALVE WEIGHTS						
Cv	SIZE	316/316L SS				
5.2	1	2.3 oz.				
16.1	1-1/2	6.2 oz.				
27.2	2	13.9 oz.				
49.4	2-1/2	1.5 lb.				
74.9	3	1.9 lb.				
120.0	4	3.9 lb.				

See page 49 for Flow Formulae. Valve weights are approximate.

**Note:** All flow curves and Cv values presume the valves are fully open with 1/2 PSI cracking pressure springs. Consult the factory for more information.



## HOW TO ORDER CHECK-ALL STYLE 3S



Listed above are the most common material selections. Please contact the factory for additional options.

AFLAS<sup>®</sup> AGC Chemicals Americas, Inc. MONEL<sup>®</sup> Special Metals Family of Companies

Trademarks Used INCONEL<sup>®</sup> Special Metals Family of Companies VITON<sup>®</sup> E.I. du Pont de Nemours and Company

 $\mathsf{KALREZ}^{\textcircled{R}}\,\,\mathsf{E.I.}$  du Pont de Nemours and Company

MADE IN USA