

Series B780 General Service Ball Valve

A screwed end, two-piece ball valve in carbon steel or stainless steel



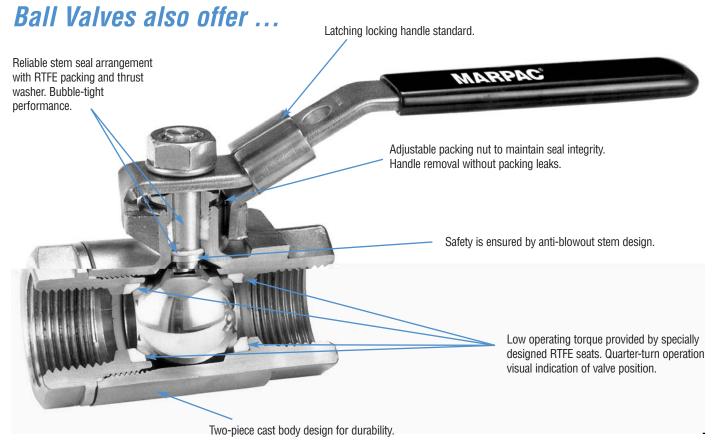
General Purpose Ball Valves

The line of general purpose ball valves offers outstanding performance, durability and economy for a variety of applications, including:

- new construction
- · water, oil, gas utility services
- industrial process services

Versatility is provided with the availability of two body materials – **carbon steel and stainless steel** in ½" - 2" sizes. And because it is a ball valve, it can offer significant performance advantages over conventional gate and globe valves.









Specifications

Sizes: 1/4", 3/8", 1/2", 3/4", 1", 11/4", 11/2", 2"

Ends: Screw ends (NPT) to ANSI B2.1

Body: One-piece body with end plug insert available

in carbon steel and stainless steel (316)

Ball: Solid bore, 316 stainless steel

Stem: One-piece bottom-entry style with anti-blowout

shoulder. Stainless steel to ASTM A479-316

Seat: Reinforced TFE

Body Seal: Reinforced TFE, 1/4" - 2" carbon steel

and stainless steel only

Stem Seal: Reinforced TFE
Thrust Washer: Reinforced TFE

External Hardware: Carbon steel – Carbon steel, zinc plated;

Stainless steel - Series 300 stainless steel

Handle: Lever type standard – with lockout

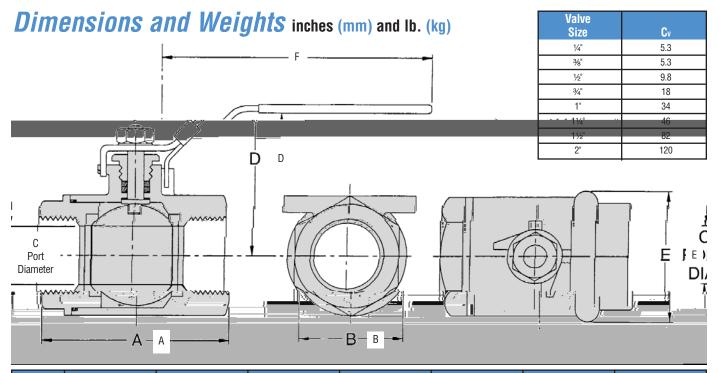
Operation: Bidirectional

Steam Rating: 150 psi saturated steam

Options: Oval handle
Temperature Range: -20 to 450°F

Pressure Rating: 1/4" - 2" carbon steel and stainless steel

2000 psi WOG

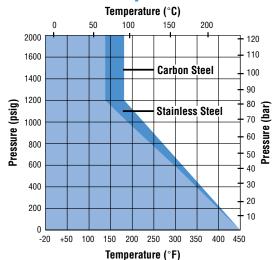


Size	A	В	C	D	E	F	Weight
1/4"	2.09	.81	.37	1.65	1.56	4.25	.50
(6)	(53.86)	(2.057)	(9.398)	(41.91)	(39.62)	(107.95)	(.23)
3%"	2.09	.81	.37	1.65	1.56	4.25	.60
(9)	(53.86)	(2.057)	(9.398)	(41.91)	(39.62)	(107.95)	(.27)
½"	2.36	1.06	.50	1.77	1.56	4.25	.65
(15)	(59.94)	(2.692)	(12.70)	(44.96)	(39.62)	(107.95)	(.29)
³ / ₄ "	2.80	1.34	.69	2.05	1.81	5.98	1.10
(20)	(71.12)	(3.404)	(17.53)	(52.07)	(45.98)	(151.89)	(.50)
1"	3.23	1.62	.87	2.24	1.81	5.98	2.00
(25)	(82.04)	(41.15)	(22.10)	(56.90)	(45.97)	(151.89)	(.90)
1¼"	3.62	1.88	1.00	2.48	2.00	7.17	3.00
(32)	(91.95)	(47.75)	(25.40)	(63.00)	(50.80)	(182.12)	(1.35)
1½"	4.06	2.25	1.25	2.68	2.00	7.17	4.25
(40)	(103.12)	(57.15)	(31.75)	(68.07)	(50.80)	(182.12)	(1.91)
2"	4.65	3.09	1.50	2.91	2.00	7.17	6.75
(50)	(118.11)	(78.49)	(38.10)	(73.91)	(50.80)	(182.12)	(3.04)



Materials of Construction

Pressure/Temperature Curves



No.	Part Description	Carbon Steel w/Stainless Steel Trim	Stainless Steel	
1	Body	WCB Carbon Steel	CF8M Stainless Steel	
2	Ball	316 Stainless Steel	316 Stainless Steel	
3	Stem	316 Stainless Steel	316 Stainless Steel	
4	End Adapter	WCB Carbon Steel	CF8M Stainless Steel	
5	Seats (2)	RTFE		
6	Stem Seals (2)	RTFE		
7	Thrust Washer	RTFE		
8	Gland	Carbon Steel	316 Stainless Steel	
9	Handle	Carbon Steel-Plastic Coated	Stainless Steel-Plastic Coated	
10	Spring Washer	Carbon Steel	Stainless Steel	
11	Lock Nut	Carbon Steel Stainless Steel		
12	Body Seal	RTFE		

How To Order

<u>-1/2"</u>	<u>PB780</u>	4	<u>_6</u> _	<u>_R</u>	<u>SE</u>	<u>D</u>
Size	Series	Body & End/Plug	Ball & Stem	Seat	Ends	Option
1¼" ½" 1" 1½" 3%" 3¼" 11¼" 2"	*B780	4 - Carbon Steel 6 - Stainless Steel	6 - Stainless Steel	R - Reinforced TFE	SE - Screw Ends	D - Oval Handle

Ordering Example: A 1/2" Series B780 with carbon body and end plug, stainless steel ball and stem, reinforced TFE seats, screw ends and oval handle.

NOTICE: MARPAC Valves are designed and manufactured using good workmanship and material, and they meet all applicable industry standards. Flowserve is anxious to avoid injuries and property damage which could result from misapplication of the product. Proper valve selection is imperative. Examples of misapplications or misuse of a valve include but are not limited to use in a service in which the pressure/temperature rating is exceeded or in a chemical service incompatible with the valve materials; use of undersized valve actuators; use of extremely fast valve actuation and/or continuous valve cycling on standard valves; making modifications of the product of any kind; failure to use caution in operating valves in high temperature, high pressure, or highly hazardous services; and the failure to maintain valves as recommended. The right is reserved to change or modify product design or construction without prior notice and without incurring any obligation to make such changes and modification on products previously or subsequently sold.

Flowserve Corporation has established industry leadership in the design and manufacture of its products. When properly selected, this Flowserve product is designed to perform its intended function safely during its useful life. However, the purchaser or user of Flowserve products should be aware that Flowserve products might be used in numerous applications under a wide variety of industrial service conditions. Although Flowserve can (and often does) provide general guidelines, it cannot provide specific data and warnings for all possible applications. The purchaser/user must therefore assume the ultimate responsibility for the proper sizing and selection, installation, operation, and maintenance of Flowserve products. The purchaser/user should read and understand the Installation Operation Maintenance (IOM) instructions included with the product, and train its employees and contractors in the safe use of Flowserve products in connection with the specific application

While the information and specifications contained in this literature are believed to be accurate, they are supplied for informative purposes only and should not be considered certified or as a guarantee of satisfactory results by reliance thereon. Nothing contained herein is to be construed as a warranty or guarantee, express or implied, regarding any matter with respect to this product. Because Flowserve is continually improving and upgrading its product design, the specifications, dimensions and information contained herein are subject to change without notice. Should any question arise concerning these provisions, the purchaser/user should contact Flowserve Corporation at any one of its worldwide operations or offices.

For more information about Flowserve Corporation, contact www.flowserve.com or call USA 1-800-225-6989.

FLOWSERVE CORPORATION FLOW CONTROL DIVISION

1978 Foreman Drive Cookeville, Tennessee 38501 USA Phone: 931 432 4021 Facsimile: 931 432 3105

^{*} Series designation formerly McCANNA M402.