

DMX Between Bearings, Axially Split, Multistage Pump

ISO 13709/API 610 (BB3)













Pump Supplier to the World

Flowserve is the driving force in the global industrial pump marketplace. No other pump company in the world has the depth or breadth of expertise in the successful application of pre-engineered, engineered, and special purpose pumps and systems.

Life Cycle Cost Solutions

Flowserve provides pumping solutions that permit customers to reduce total life cycle costs and improve productivity, profitability and pumping system reliability.

Market-Focused Customer Support

Product and industry specialists develop effective proposals and solutions directed toward market and customer preferences. They offer technical advice and assistance throughout each stage of the product life cycle, beginning with the initial inquiry.

Broad Product Lines

Flowserve offers a wide range of complementary pump types, from pre-engineered process pumps to highly engineered and special purpose pumps and systems. Pumps are built to recognized global standards and customer specifications.

Pump designs include:

- · Single-stage process
- Between bearings single-stage
- Between bearings multistage
- Vertical
- Submersible motor
- · Positive displacement
- Nuclear
- Specialty

Product Brands of Distinction

ACEC™ Centrifugal Pumps

Aldrich™ Pumps

Byron Jackson® Pumps

Calder™ Energy Recovery Devices

Cameron™ Pumps

Durco® Process Pumps

Flowserve® Pumps

IDP® Pumps

INNOMAG® Sealless Pumps

Lawrence Pumps®

Niigata Worthington™ Pumps

Pacific® Pumps

Pleuger® Pumps

Scienco™ Pumps

Sier-Bath® Rotary Pumps

TKL™ Pumps

United Centrifugal® Pumps

Western Land Roller™ Irrigation Pumps

Wilson-Snyder® Pumps

Worthington® Pumps

Worthington Simpson™ Pumps

DMX
Between Bearings,
Axially Split,
Multistage Pump
ISO 13709/API 610 (BB3)



Number One in the Industry

Fully compliant with ISO 13709/API 610, latest edition, the Flowserve DMX is a horizontal, multistage, axially split, near centerline mounted pump. With more than 10 000 units supplied, the DMX is the first choice of users for applications involving high-flow, high-pressure movement of water, hydrocarbons, ${\rm CO_2}$ and other process liquids.

Available in numerous sizes, hydraulics and material combinations, DMX pumps are particularly well suited for use in process charge, pipeline and injection services where uncompromising reliability over wide flow ranges is of utmost importance.

Engineered to Perform

The basic pump design, consisting of opposed mounted impellers operating in heavy-duty, double volute casings, inherently results in optimum axial thrust and radial thrust balance over the full operating range.

- First-stage impellers are available with single- or double-suction inlets, depending on NPSH available for a given application.
- Inherent hydraulic balance allows both seal chambers to operate at pump suction pressure.

Broad Applications

- Pipeline
- · Boiler feed
- Water injection
- CO₂ injection
- Process charge
- Descaling
- Mine dewatering
- · Power recovery
- Reverse osmosis feed


Complementary Pump Designs

Type DMX pumps may be used with other Flowserve models of the following designs:

- Single-stage, double-suction, axially split pumps
- · Multistage, double casing
- Radially split, single- and two-stage pumps
- · Vertical canned pumps







The Flowserve DMX pump is fully compliant with ISO 13709/API 610, latest edition. It is engineered and built for high-pressure, heavy-duty applications. Boasting a comprehensive range of hydraulic coverage, the DMX permits precise selection to ensure the best hydraulic fit, operating efficiency and stability. This helps to minimize operating expenses and extend mean time between repair.

Operating Parameters

- Flows to 2950 m³/h (13 000 gpm)
- Heads to 2130 m (7000 ft)
- Pressures to 275 bar (4000 psi)
- Temperatures to 200°C (400°F)
- Speeds to 6000 rpm
- Specific gravities down to 0.35

Features and Benefits

Near Centerline Mounted Pump Casing maintains alignment during operation at elevated temperatures.

Casing and Internal Material Combinations selected to meet service requirements. Available materials of construction include carbon steel, chromium steel, austenitic stainless steels and super duplex stainless steels.

Raised Face Flanges meet ASME B16.5 dimensional criteria. Class 600 suction and discharge minimum. High-pressure casings and Class 900 and 1500 are also available.

Nozzles are integral with the lower half casing, permitting disassembly of the pump without disturbing piping connections. Nozzles are designed to handle external forces and moments equal to or in excess of ISO/API specified figures.

Cap Nuts on the top half casing parting flange allow easy casing removal for inspection and maintenance.

Axially Split Center Bushing and Channel Rings enable inspection and dynamic balancing of the rotor without dismantling.

Seal Chamber is compliant with ISO 21049/API 682 dimensional criteria. This design allows for installation of cartridge type single, dual unpressurized, and dual pressurized mechanical seals to meet the required safety and environmental requirements.

Replaceable Casing and Impeller Wear Rings control interstage leakage and provide hydraulic stability. Optional laser-hardened, HVOF overlaid or non-metallic wear rings in Graphalloy®, PEEK® and other materials may be specified.

Certified Testing is performed on each DMX pump prior to shipment.

[®] Graphalloy is a registered trademark of Graphite Metallizing Corporation.

® PEEK is a registered trademark of Victrex plc Corp.





Double Volute and Opposed Impeller Construction

The DMX pump features a heavy-duty, axially split casing with double volute hydraulic passages for radial thrust balance. Furthermore, its opposed impeller mounting provides axial thrust balance. Consequently, detrimental shaft deflection and vibration are virtually eliminated.

Robust Rotating Element Ensures Optimum Performance

The DMX's robust rotating element includes large diameter shafts and short bearing spans to minimize deflection. Final two-plane dynamic balancing and TIR verifications are conducted on assembled rotors to assure optimum mechanical performance throughout the operating range. Shaft size is selected to suit power and speed requirements.

Multiple Bearing Designs to Suit Application Needs

The DMX is offered with a variety of bearing designs to meet application requirements. The standard radial bearing is self-aligning, antifriction type. The thrust bearing consists of two single row, angular contact antifriction bearings.


Standard lubrication is via an oil ring system and incorporates a constant level oiler and a sight glass. This system prolongs bearing life by ensuring oil penetrates the bearings without foaming.

Other bearing designs include the following:


- Split sleeve radial and ball thrust
- · Split sleeve radial and tilting pad thrust



Ball Radial and Ball Thrust



Split Sleeve Radial and Ball Thrust



Split Sleeve Radial and Tilting Pad Thrust



Options and **Technical Data**





Available Pump Packages

Pump packages are provided to specification and may include lube oil piping, seal systems, cooling piping plans, monitoring instruments and drive train mounting.

Baseplate Designs

Engineered to contract requirements, baseplate designs may include any of the following:

- · Conventional welded steel with drain rim
- · Sub-base under pump only
- · Three-point design
- · Pre-grouted
- Skid type, non-grouted

Pumps mounted with engine or turbine drivers and multiple pump modules are also available.

Optional Interstage Take-Off

An optional secondary fluid take-off line is available for pressure and flow required.

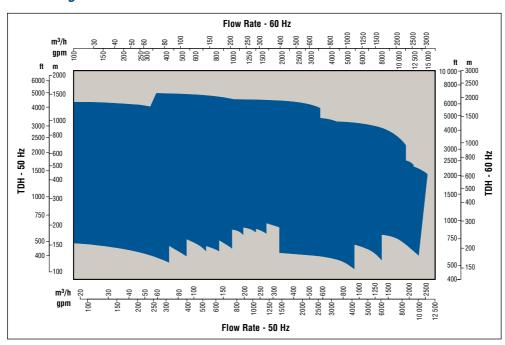
Bearing Options

- Cooling
- Lubrication - Ring oil
- Fan cooling
- Pressure lubricated
- Water cooling - Product cooling
- Oil mist

Shaft Options

The DMX is available with an optional double extension for connecting to auxiliary pumps or hydraulic turbines. Additionally, special shaft end machining is available for hydraulic fitted couplings.

DMX Range Chart



Global Service and Technical Support







Life Cycle Cost Solutions

Typically, 90% of the total life cycle cost (LCC) of a pumping system is accumulated after the equipment is purchased and installed. Flowserve has developed a comprehensive suite of solutions aimed at providing customers with unprecedented value and cost savings throughout the life span of the pumping system. These solutions account for every facet of life cycle cost, including:

Capital Expenses

- · Initial purchase
- Installation

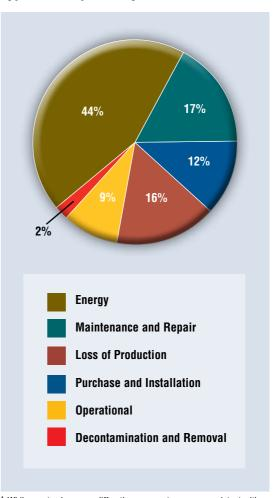
Operating Expenses

- · Energy consumption
- Maintenance
- Production losses
- Environmental
- Inventory
- Operating
- Removal

Innovative Life Cycle Cost Solutions


- New Pump Selection
- Turnkey Engineering and Field Service
- Energy Management
- Pump Availability
- Proactive Maintenance
- Inventory Management

Typical Pump Life Cycle Costs¹



While exact values may differ, these percentages are consistent with those published by leading pump manufacturers and end users, as well as industry associations and government agencies worldwide.





USA and Canada

Flowserve Corporation 5215 North O'Connor Blvd. Suite 2300 Irving, Texas 75039-5421 USA Telephone: +1 937 890 5839

Europe, Middle East, Africa

Flowserve Corporation Parallelweg 13 4878 AH Etten-Leur The Netherlands Telephone: +31 76 502 8100

Latin America

Flowserve Corporation Martín Rodriguez 4460 B1644CGN-Victoria-San Fernando Buenos Aires, Argentina Telephone: +54 11 4006 8700 Telefax: +54 11 4714 1610

Asia Pacific

Flowserve Pte. Ltd. 10 Tuas Loop Singapore 637345 Telephone: +65 6771 0600 Telefax: +65 6862 2329

To find your local Flowserve representative:

For more information about Flowserve Corporation, visit www.flowserve.com or call +1 937 890 5839.