

# RC1990 Explosion Proof Switch Box

**REMOTE CONTROL** RC1990 explosion proof Switch Box for extreme environments.



Certified according to: ATEX 94/9/EC € 0470 € II 2 G D EEx d IIC T4, T5, T6 ATEX 94/9/EC € 0470 € II 2 G D EEx ib IIC T5, T6 GOST R 51330.0-99 / R 51330.1-99

Note: Cable glands in EX design suitable for the cable type and ambient condition and/or plug are a demand for approved application.

The RC1990 is a robust, EX proof Switch Box for extreme environments designed in epoxy coated cast iron for optimal corrosion resistance. Ambient temperatures from +110 °C down to -55 °C, depending on type of switches.

Large screwed lid gives easy access for cable installation and adjustment of switches to the desired positions. RC1990 switch box has 2 x M20 cable entries for easy connection of signal and control cables. Control cables can for instance be connected to a solenoid valve through the second cable entry. In that way the RC1990 box works both as switch box and junction box at the same time. Additional cable entries on request. RC1990 follows VDI/VDE 3845 for easy mounting.

RC 1990 follows VDI/VDE 3043 for easy mounting.

## **Technical Data**

- Housing in cast iron, epoxy coated.
   Shaft, nameplate and screws in stainless steel
- Mounting details according to internationell standard VDI/ VDE 3845 NAMUR
- Ambient temperatures:
   EEx d -50 °C to +110 °C
   EEx ib -55 °C to +80 °C
- Enclosure IP66 / IP67
- Screwed lid for easy access
- Individually adjustable cams for switch operation
- 12-way terminal strip with screw terminals
- Mechanical switches as standard

#### **Options:**

- Proximity sensors
- Potentiometer
- Up to 4 x cable entries for RC1990 used as switch box
- Up to 7 x cable entries for RC1990 used as junction box only

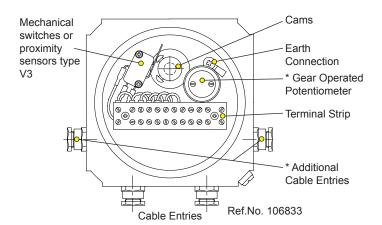
www.rotork.com www.remotecontrol.se

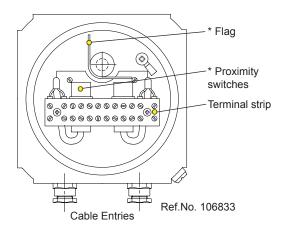


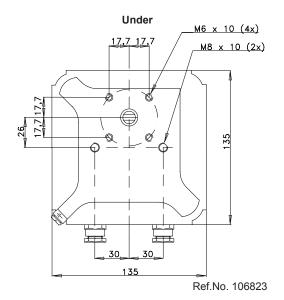
#### **ROTORK SWEDEN AB**



#### RC1990 Switch Box - Tecnical Details

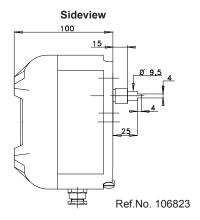




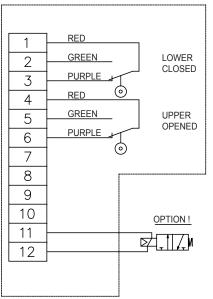


### \* Options

- Up to 4 x SPDT V3 style mechanical switches.
   6 amps at 250 VAC.
- Up to 4 x V3 style proximity sensors.
- 1 or 2 x cylindrical proximity sensors.
- Potentiometer, may be combined with up to 3 x SPDT V3 style switches/sensors.
- Transmitter, two and three-wire versions available, may be combined with up to 3 x SPDT V3 style switches/sensors.
- Potentiometer 1k Ohm max 1W.



#### **Standard Wiring Diagram RC1990**



V5J012BB1C 30 V DC / 125V AC 100mA V5B210CB1C 250V AC 6A, DC 0,25A, 125V DC 0,5A, 24V DC 5A Ref.No. 60376

We reserve the right to make changes without notice

www.rotork.com www.remotecontrol.se



Ref No 396H / Art No 980396