FLOWSERVE MCCANNA/MARPAC Valves

SA 100-2











ALL THE RIGHT VALVES IN ALL THE RIGHT PLACES

A Proven Leader in Pulp & Paper Services Featuring the MARPAC® Digester Blow Valve



Flow Control Division

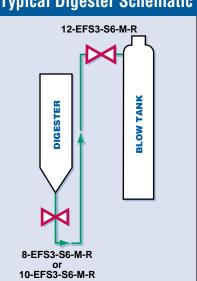
McCANNA/MARPAC Valves

McCANNA — Better In The Long Run!

Pulp and paper mills demand long, uninterrupted runs and production that goes on as scheduled without costly valve failures. That's what you get from McCANNA soundly engineered valves of proven performance and reliability, from a single source which can meet all your ball valve needs for pulp and paper production. Your benefits start with...

MARPAC Digester Blow Valves







In typical pulp mills, the "heart" of the operation is the digester. Here wood is cooked in alkaline chemicals under controlled conditions of temperature, pressure and chemical (liquor) concentrations to refine the fiber pulp that later becomes paper. And when this fiber pulp slurry is ready for discharge it must be discharged completely, or the valuable pulp may be ruined and there can be a loss of expensive steam and liquor. MARPAC Digester Blow Valves are up to this challenge, with their consistent, in-line performance at pulping mills worldwide!

Typically, MARPAC Digester Blow Valves are installed at the bottom of the digesters and near the top of the blow tank, as shown by this illustration on the left.

Flow Control Division

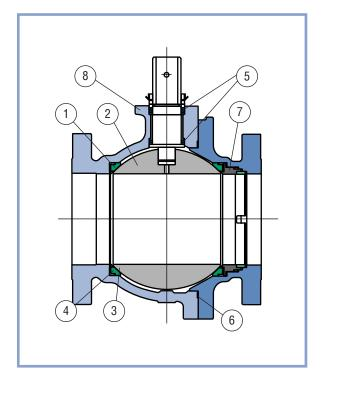
McCANNA/MARPAC Valves

- FLOWSERVE
 - Seats of Solid Stellite[†] combat the effect of erosion and corrosion so typical in digester applications.
 - 2. Solid, full-port, perfect circle balls of 316SS are hard chrome plated for wear resistance. (High Velocity Oxygen Fueled (HVOF) hardcoatings over 316SS ball and seats are optional).
 - Lapping of ball and seats as matched set ensures the continuous contact required for tight shutoff, smooth operation and long service life.
 - Machined recesses for the seats provide extra erosion protection and prevent debris buildup behind the seats.
 - 5. Stem Design incorporates dual stem seals. Conical-shaped RTFE packing rings completely fill the packing cavity to ensure tight sealing at low compressive force.
 - Radially split 2-piece body has a bolted joint, offset from the stem centerline for a more effective, continuous joint seal The body seal is completely enclosed by the joint to control seal deformation, ensure leak-free operation and prevent blow-out.
 - 7. A Unique Compression Ring achieves minimum seal leakage and operating torque, thus eliminating the need for shims or springs. This pre-set ring is locked in at assembly and never needs adjusting except when rebuilding. All MARPAC Digester Blow Valves have standard bidirectional seat capability.

8. Heavy-duty Integrated Actuator Mounting Pad withstands the high torques, overhung actuator loads and vibrations normally associated with digester blow service.

NOTE: Also available is a regular port version of the digester blow valve, rated to ANSI Class 300 with Class 150 face-to-face dimensions.

† Registered Trademark of Stoody Deloro Stellite, Inc.





McCANNA/MARPAC Valves

Digester Blow Valve Technical Data

Design Standards:

ANSI B16.34 (Design, Materials, Testing) ANSI B16.5 (Flange Dimensions) ANSI B16.10 (Face-to-Face Dimensions)

Sizes/Pressure Classes:

Model EFS3: ANSI Class 300, Sizes 8 through 12 inch, short pattern

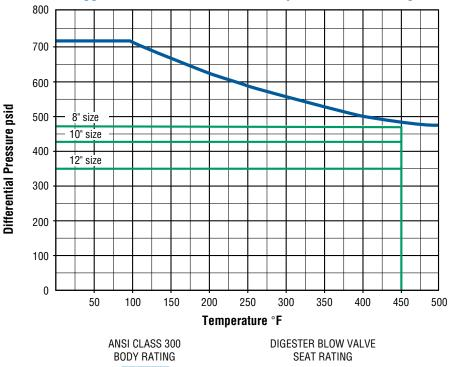
Model RP4: ANSI Class 300, Class 150 Face-to-Face, Sizes 8 and 10 inch

Note: ANSI Class 150 Valves available on application.

Flow Capacities (Cv)

Size	EFS3	RP4	
8	10,300	2052	
10	17,200	2531	
12	25,900	_	

Cv- Valve capacity in GPM at 1 psi pressure drop (water at 60° F)



Suggested Maximum Pressure/Temperature Seat Ratings

Automation Recommendations

Flowserve recommends the following Bettis pneumatic actuators for Digester Blow service. Also listed in the table below are McCANNA gear actuators for manual valve service. Pneumatic actuator selection is based on 60 psig minimum air supply. Torques listed are minimum sizing torques for actuator selection.

Recommended Actuators / Operating T	Forque Requirements (in-lb)
-------------------------------------	-----------------------------

Size (IN)	Valve Model	Torque Re Break	quirements Ending	Pneumatic Double Acting	Pneumatic Spring Return	Worm Gear
8	EFS3	32500	21780	R314DA	R418SR60	G5012
	RP4	26000	—	R314DA	R416SR60	G3018
10	EFS3	65000	43550	R416DA	R518SR60	G1612
	RP4	32500	—	R316DA	R418SR50	G5018
12	EFS3	82000	54940	R418DA	R520SR60	G1612

Note: Ratings are pressure differentials. Valve body will withstand full ANSI Class 300 pressure



McCANNA/MARPAC Valves

Dimensions & Materials of Construction

Models EFS3: Full Port, Class 300 Digester Valves

Parts and Materials

ltem No.	Description	Material			
1	Body	Cast 316SS to ASTM-A351, GR. CF8M			
2	Body End	Cast 316SS to ASTM-A351, GR. CF8M			
3	Ball	316SS, Hard Chrome Plated*			
4	Stem	17-4PH			
5	Seat	Stellite*			
6	Seat Seal	RTFE			
7	Compression Ring	316SS Chrome Plated			

В

16.50

18.00

C

16.27

18.70

ltem No.	Description	Material		
8	Seat Seal	TFE		
9	Body Seal	RTFE		
10	Stem Seal Set	RTFE		
11	Adjusting Nut	316SS		
12 Not Shown	Body Stud	Alloy Steel ASTM-A193, GR. B7 (Manganese Phosphate Coated)		
13 Not Shown	Body Stud Nut	Steel, ASTM-A194, GR. 2H Zinc Plated		
14	Gland Ring	316SS		

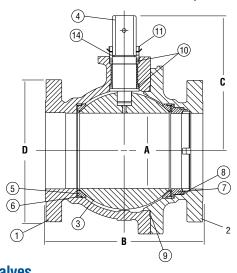
* Optional HVOF Coating available.

Description

Yoke Bushing

Optional HVOF Coating available.

Optional yoke assembly available.



12 12.00 19.75 20.95 20.5 MODEL RP4: Regular Port, Class 300 (Class 150 Face-to-Face) Digester Valves

ltem

No.

11

D

15.00

17.50

Parts and Materials

Dimensions

Size (in.)

8

10

A

8.00

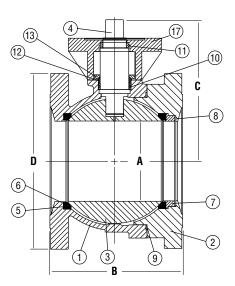
10.00

ltem No.	Description	Material		
1	Body	Cast 316SS to ASTM-A351, GR. CF8M		
2	Body End	Cast 316SS to ASTM-A351, zGR. CF8M		
3	Ball	316SS, Hard Chrome Plated*		
4	Stem	17-4PH SS to ASTM A-564, Type 630		
5	Seat	Stellite*		
6	Seat Seal	PTFE		
7	Compression Ring	316SS Chrome Plated		
8	Compression Ring Seal	PTFE		
9	Body Seal	PTFE		
10	Stem Seal Set	PTFE (Chevron)		

12 Packing 316SS Retainer 13 Gland Ring 416SS 14 Not Shown Body End ASTM-A574 Zinc Plated Cap Screw Gland Stud ASTM-A193 GR. B7, 15 Not Shown (M.P. Coated) 16 Not Shown ASTM-A194 GR. 2H, Gland Stud Nut (M.P. Coated) Yoke 17 Ductile Iron ASTM A536, GR 60/40/18 18 Not Shown ASTM-A449, GR5 Yoke Mounting Cap Screw

Material

416SS



Dimensions

Size (in.)	Α	В	C	D
8	6.00	11.50	13.20	15.00
10	7.44	13.00	14.06	17.50

Ordering Information

Size (in.)	Model	Body Material	Seat/Seal	Trim
8	EFS3 - ANSI Class 300 Short Pattern	SS - 316 Stainless ASTM A351	MT - Stellite seat TFE seal	60 - 17-4 PH SS stem
10 12	Full Port RP4 - ANSI Class 300 w/Class 150 Face to Face Dimensions Regular Port	(CF8M) Others upon request	Others upon request	chrome plated ball

FLOWSERVE

McCANNA/MARPAC Valves

McCANNA & MARPAC by McCANNA

ypes of valves used in the processes are determined by processing conditions. Rely on Flowserve for specific recommendations after review of your application.

Severe Service Capability

Pulp and paper mill processes categorized as hazardous, corrosive or abrasive include those using chlorine dioxide, gaseous or liquid chlorine, sulfur dioxide, concentrated hydrogen peroxide and liquid sulfur. Flowserve can provide unique valve configurations choosing from as many as eight different metals for valve bodies for example to safely and economically handle these and other hazardous industrial substances. McCANNA titanium ball valves, for example, have proven themselves practical and economical in controlling flow of dioxide, wet chlorine and some hypochlorite mixtures. The higher initial cost of titanium is justified many times over by the longer service life and reduced maintenance costs for these valves while the reduced hazards to personnel is a benefit that simply cannot be measured!



MARPAC-McCANNA E-Series Class 150 & 300 Flanged Valves

MARPAC-McCANNA regular and full port E-Series flanged ball valves provide simple, compact, economical solutions to the majority of flow control applications. These end-entry valves offer important advantages, including quick-turn operation, minimum pressure drop, two-way flow, plus preloaded seats for positive, leak-tight closure. Metal Seated versions available, contact Flowserve.

Typical Mill Applications Include:

- Blowdown
- Hot water
- Steam
- Lime Mud
- Liquor
- Sample
- Gas-off
- Diversion
- Washer
- Dilution
- Thickener
- Turpentine
- Refer to Brochure V-510



MARPAC by McCANNA E790 Double Union End Valves

The MARPAC E790 Ball valves employ rugged double union ends which eliminate the space, labor and material required to install a pipe union and nipples in the piping run.

In-line maintenance effectiveness is maximized by the seat retainer design. With this design, a rebuilt body center section can be field bench tested to verify seat integrity in both directions.

MARPAC's dual stem seal is a basic but important innovation that delivers better seal life and requires fewer adjustments in service.

Typical Mill Applications Include:

- Digester Sampling
- Sprayer System
- Glue
- Clay Slurry
- Drain Valves
- Steam
- Exhaust Valves
- Black Liquor Recovery
- Hydraulic
- Refer to Brochure T1001



McCANNA/MARPAC Valves

Valves for Pulp and Paper Applications



MARPAC by McCANNA E325 & E525 3-Piece Bolted Body Valves

MARPAC three-piece design has a true swing out body no body, lips or body rings to interfere with in-line maintenance. Offered in regular port (E325) for economy and full port (E525) for minimum pressure drop, MARPAC Tri-Pac ball valves offer both high standards and quality in a rugged design.

Large, enclosed body maintain body seal through temperature fluctuations. Fully enclosed bolt thread configuration protects against corrosion.

Mill Applications Include:

- Clean Liquor
- Dry Liquor
- Clay Slurry
- Steam
- Chlorine

Refer to Brochure R0400



McCannaseal Top Entry Valves The Original Top Entry Ball Valve

Development of the top-entry design probably is the most significant advancement ever in ball valve technology, providing more practical benefits for users than any other innovation. Now scheduled maintenance or emergency entry are possible in minutes just by removing the bonnet. All working parts are accessible for fast, easy in-line service, while the valve body stays fixed in the line.

A wide range of body & trim materials, including carbon, stainless, titanium, nickel, Monel*, Hastelloy*, "B" and "C", Alloy 20 and other plus all important seal material choices.

Typical Mill Applications Include:

- Pulp Stock
- Chlorine
- Caustic Liquor
- Hypochlorite Bleach
- Hydrogen Peroxide
- Spent Acid
- Sodium Chlorate
- Sulfuric Acid
- Clay Slurry
- Chlorine Dioxide
- White Water
- Alum
- Dye
- Color Lakes
- Size
- Rosin
- Refer to Brochure RFP-100



McCannaflo F602 Threaded End Valves

McCANNA three-piece design with double-sided, back-seated stem has a straight line flow for minimum turbulence. Pre-stressed seats assure leak tight operation. Materials available to match any type of metallic pipes.

Mill Applications Include:

- Drain Valves
- Sampling
- Water
- Dry Liquor

Refer to Brochure V562

Flow Control Division

McCANNA/MARPAC Valves











Automation for McCANNA Valves

Upon review of your specification for ball valves and your operation system, Flowserve will be able to provide the proper actuators to meet your requirements.

Complete valve-actuator packages tailormade to system requirements are available, thus giving the mill a single source of responsibility for proper valve-actuator operation. These packages are fully performance tested before shipment to ensure quick, trouble-free installation, startup and operation.

Marpac[®] is a registered trademark of Flowserve. MaCannaSeal[®] is a registered trademark of Flowserve. MaCannaFlo[®] is a registered trademark of Flowserve.

NOTICE: McCANNA and MARPAC by Flowserve Ball Valves are designed and manufactured using good workmanship and materials, and they meet all applicable industry standards. Flowserve, Inc. is anxious to avoid injuries and property damage which could result from misapplication of the product. Proper valve selection is imperative. Examples of the misapplications or misuse of a valve include but are not limited to use in a service in which the pressure/temperature rating is exceeded or in a chemical service incompatible with the valve materials; use of undersized valve actuators; use of extremely fast valve actuation and/or continuous valve cycling on standard valves; making modifications of the product of any kind; failure to use caution in operating valves in high temperature, high pressure, or highly hazardous services; and the failure to maintain valves are recommended. The right is reserved to change or modify product design or construction without prior notice and without incurring any obligation to make such changes and modification on products previously or subsequently sold.

Flowserve Corporation has established industry leadership in the design and manufacture of its products. When properly selected, this Flowserve product is designed to perform its intended function safely during its useful life. However, the purchaser or user of Flowserve products should be aware that Flowserve products might be used in numerous applications under a wide variety of industrial service conditions. Although Flowserve can (and often does) provide general guidelines, it cannot provide specific data and warnings for all possible applications. The purchaser/user must therefore assume the ultimate responsibility for the proper sizing and selection, installation, operation, and maintenance of Flowserve products. The purchaser/user should read and understand the Installation Operation Maintenance (IOM) instructions included with the product, and train its employees and contractors in the safe use of Flowserve products in connection with the specific application.

While the information and specifications contained in this literature are believed to be accurate, they are supplied for informative purposes only and should not be considered certified or as a guarantee of satisfactory results by reliance thereon. Nothing contained herein is to be construed as a warranty or guarantee, express or implied, regarding any matter with respect to this product. Because Flowserve is continually improving and upgrading its product design, the specifications, dimensions and information contained herein are subject to change without notice. Should any question arise concerning these provisions, the purchaser/user should contact Flowserve Corporation at any one of its worldwide operations or offices.

For more information about Flowserve Corporation, contact www.flowserve.com or call USA 1-800-225-6989.

FLOWSERVE CORPORATION FLOW CONTROL DIVISION 1978 Foreman Drive Cookeville, Tennessee 38501 USA Phone: 931 432 4021 Facsimile: 931 432 3105 www.flowserve.com



© 2003 Flowserve Corporation, Irving, Texas, USA. Flowserve and Worcester Controls are registered trademarks of Flowserve Corporation.