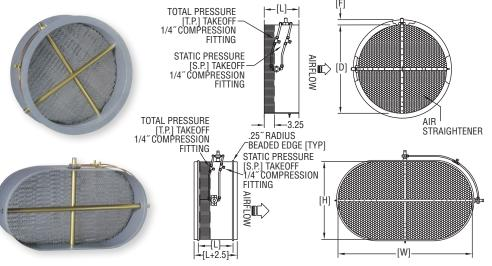


DUCT MOUNTED AIRFLOW MEASUREMENT STATION

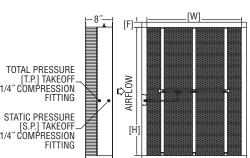
Integral Flow Straightener, Ideal for Turbulent Measuring Conditions



DIMENSIONS - Circular Flange											
Station Size "D"		Flange Size "F"	Casing Length "L"								
8" - 15"	.064"	1″	8″								
16" - 44"	.064"	1-1/2"	8″								
45" - 72"	.188″	1-1/2"	10″								
73" & over	.188″	2″	12″								

DIMENSIONS - Oval Flange (Optional)											
Station		Flange	*Casing								
Width "W"	Thickness	Size	Length "L"								
Up to 44"	.064"	1-1/2"	8″								
Over 44"	.188″	1-1/2"	10″								
*All oval flow stations without flange have a											
casing lengt	h of 8".										





DIMENSIONS - Rectangular Flange											
Station Size "H" or "W"	Flange Size "F"										
8" - 72"	1-1/2"										
73" & Over	2										

The SERIES STRA Airflow Measurement Station utilizes an airflow averaging element generating a velocity pressure signal similar to the orifice, venturi, and other primary elements. Single or multiple airflow elements are factory mounted and pre-piped in a casing designed for flanged connection to the ductwork.

Multiple elements are joined together for connection to a differential measurement device (gage, transmitter, etc.) for flow measurement and indication purposes. It has been developed with a honeycomb airflow straightening section for use in duct systems having highly turbulent conditions at the point of measurement.

FEATURES/BENEFITS

- Honeycomb airflow straightening section with 1/2 opening by 3"depth
- · Low signal-to-noise ratio
- · Factory mounted and pre-piped in a flanged duct section (casing)
- · Standard construction includes galvanized casing and 6063-T5 anodized aluminum
- Standard airflow stations can be operated (in air) continuously in temperatures up to 350°F or intermittently in temperatures up to 400°F

APPLICATIONS

- · Building air intake and exhaust flow rate measurement
- · HVAC air flow measurement

SPECIFICATIONS

Accuracy: Within 2% of actual flow when installed in accordance with published recommendations

K Factor: 0.97

Velocity Range: 100 to 10,000 FPM (0.51 to 51 m/s).

Wetted Materials: Elements: 6063-T5 anodized aluminum; Casings: 16 ga G90

galvanized steel, 3003 aluminum air flow straightener.

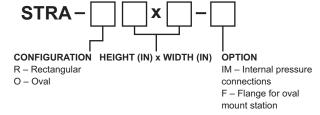
Temperature Limits: Galvanized casings and aluminum elements 350°F (177°C)

continuous operation (in air), 400°F (204°C) intermittent operation (in air).

Humidity Limits: All airflow stations 0 to 100% non condensing.

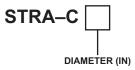
Process Connections: 1/4" compression fittings

Rectangular or Oval Models



Note: When ordering rectangular or oval flow stations, pressure taps will always be located on the longer of the two dimensions.

Circular Models





DUCT MOUNTED AIRFLOW MEASUREMENT STATIONIntegral Flow Straightener, Ideal for Turbulent Measuring Conditions

Size	8″	10"	12″	14"	16″	18″	20″	22"	24"	26″	28″	30″	32″	34"	36″
8″	Х	Х	Х	Х	Х	Х	Х	Х	Х	Х	Х	Х	Х	Х	Х
10″		Х	Х	Х	Х	Х	Х	Х	Х	Х	х	Х	Х	Х	X
12″			Х	Х	Х	Х	Х	Х	х	Х	Х	Х	Х	х	X
14″				Х	Х	Х	Х	Х	х	Х	Х	Х	Х	х	X
16″					Х	Х	Х	Х	х	Х	Х	Х	Х	х	X
18″						Х	Х	Х	х	Х	Х	Х	Х	х	X
20″							Х	Х	х	Х	Х	Х	Х	х	X
22″								Х	х	Х	Х	Х	Х	х	X
24″									х	Х	Х	Х	Х	х	X
26″										Х	Х	Х	Х	х	X
28″											Х	Х	Х	х	X
30″												Х	Х	Х	X
32″													Х	Х	X
34″														Х	X
36″															X

MODEL Size	40"	44"	48″	52"	56"	60″	66″	72"	78″	84"	90″	96″	102"	108″	114"	120″
8″	X	X	X	X	X	X	X	X	X	X	X	X	X	X	X	X
o 10″	X	X	X	X	X	X	X	X	X	X	X	x	X	X	X	X
12″	X	X		X	X	X	X	X	X	X	X	x	X	X	X	X
14"	X	X	X	X	X	X	X	X	X	X	X	x	X	X	X	X
16″	x		x x	X	x	X	x	X	x	x	x	x	x	X	X	X
18″	x	X	x x	1		X	x	X		x	x	x	x	X	1	X
20″	X	X	X	X	X	X	X	X	X	X	X	x	X	X	X	X
20 22″	X	X	X	X	X	X	X	X	X	X	X	x	X	X	X	X
24″ 24″	x	x	x	X	x	X	x	X	x	x	x	x	x	X	X	X
24 26″	X	X	X	X	X	X	X	X	X	X	X	x	X	X	X	X
26 28″	x	x	x x	X	x	x	x	X	x	x	x	x	x	X	X	x
20 30″	x	x	x x	1		x	x	X	x	x		x	x	X	X	x
30″ 32″	x	x	x x	X	X	x	x x	X	x	x	X	x	x	X	X	x
34″	x	x	x x	X	X	X	x	X	x	x		x	x	X	X	x
36″	x	x	x x	X	X	X	x	X	x	x	X	x	x	X	X	x
30 40″	x	x	x x	X	x	X	x	X	x	x	x	x	x	X	X	x
40 44″	^	x	x x	X	x	X	x	X	x	x	x	x	x	X	X	x
44 48″		_ ^	x	x	x	X	x	x	x	x	x	x	x	x	x	x
52″			_ ^	x	x	x	x	x	x	x	x	x	x	x	x	x
56″				_ ^	x	x	x	x	x	x	x	x	x	x	x	x
60″					^	X	x	x	x	x	x	x	x	x	x	x
66″						_ ^	x	x	x	x	x	x	x	x	x	x
72″							_ ^	x	x	x	x	x	x	x	x	x
78″								_ ^	x	x	x	x	x	x	x	x
76 84″									_ ^	x	x	x	x	x	x	x
90″										^	x	x	x	x	x	x
96″											^	x	x	x	x	x
30 102″												^	x	x	x	x
102													^	x	x	x
114"														^	x	x
120″															^	x
	<u> </u>															^

OPTIONS	
To order add suffix:	Description
-IM	Internal pressure connections (rectangular stations only)
-F	Flange (oval stations only)

MODEL C	MODEL CHART - SERIES STRA CIRCULAR													
Size	8″	10″	12"	14"	16″	18″	20″	22"	24"	26"	28″	32"	36″	40″
	Х	Х	Х	Х	Х	Х	Х	Х	Х	Х	Х	Х	Х	Х
Size	44"	48″	54"	60″	66″	72″	78″	84"	90″	96″	102″	108"	114"	120″
	Х	Х	Х	Х	Х	Х	Х	Х	Х	Х	Х	Х	Х	Х