PREX3000 Vector Involute Type Pneumatic Differential Pressure Transmitters Model KDP 81/82 (High Static Pressure Type)



The PREX3000 instruments are pneumatic type transmitters which employ a combination of vector balance mechanism and involute mechanism

The instruments are featured by high resistance against adverse environments, high turn-down ratio, high accuracy, and ease of maintenance.

Standard Specifications

ltem	Specifications				
Measuring range (continuously adjustable)	KDP 81: 0-25 to 0-500 kPa {0-2,500 to 0-50,000 mmH ₂ O} KDP 82: 0-2.5 to 0-53.9 kPa {0-250 to 0-5,500 mmH ₂ O}				
Process connection	Rc 1/4 or 1/4 NPT internal thread				
Air supply connection	Rc 1/4 or 1/4 NPT internal thread				
Air supply pressure	140±14 kPa {1.4±0.14 kgf/cm²}				
Output	20-100 kPa {0.2-1.0 kgf/cm²}				
External load	ID 4 mm ×Length 3 m+20 cm³ or over				
Air supply capacity	20 NL/minute or over, with 6.7 kPa {50 mmHg} change				
Air consumption	5 NL/minute or less (when balanced at output 100%)				
Accuracy	KDP 81: ±0.5% FS (for spans 0-50 to 0-500 kPa {0-5,000 to 0-50,000 mmH ₂ O}) ±1.0% FS (for spans 0-25 to 0-less than 50 kPa {0-2,500 to 0-Less than 5,000 mmH ₂ O}) KDP 82: ±0.5% FS (for spans 0-5 to 0-53.9 kPa {0-500 to 0-5,500 mmH ₂ O}) ±1.0% FS (for spans 0-2.5 to 0-less than 5 kPa {0-250 to 0-Less than 500 mmH ₂ O})				
Dead band	0.1%FS				
Working pressure	-50 kPa to +42 MPa {-0.5 to +420 kgf/cm²} [refer to Fig				
Operating temperature	Meter body (process fluid): -40 to $+120^{\circ}$ C Transmitter (ambient): -30 to $+80^{\circ}$ C [refer to Fig.				
Operating humidity	10 to 90% RH				
Overload protection	Up to 42 MPa {420 kgf/cm²} in either direction				
Construction	Dustproof and waterproof, meets IEC IP54, NEMA Type 3R, JIS F8001 Class 3 splashproof, JIS C0920 rainproof				
Materials	Center body: SUS304 Wetted parts of center body: SUS316 (diaphragm: SUS316L), SUS316L, Monel, Tantalum Meter body cover (differential pressure chambers): Carbon steel (SF45A), SUS316 Wetted parts gasket: Teflon Transmitter case: Aluminium alloy				
Finish	Acryl baking finish Color: Light beige (munsell 4Y7.2/1.3)				
Mounting	On vertical or horizontal 2-inch pipe				
Net weight	Approx. 15 kg (add 0.8 kg for air-set)				

Optional Specifications

ltem	Specifications					
(1) Suppression and elevation	(unit: kPa {mi					
	Model No.	Span	Suppression (max.)	Elevation (max.)		
	KDP 81	25 to 500 {2,500-50,000}	500 {50,000}	475 {47,500} 51.4 {5,250}		
	KDP 82	2.5 to 53.9 {250-5,500}	53.9 {5,500}			
	(note: elevation+span≤maximum span, suppression≤maximum span)					
(2) Air-set (filter and pressure regulator)	Primary pressure: Secondary pressure					
	Filter mesh diameter Connections:					

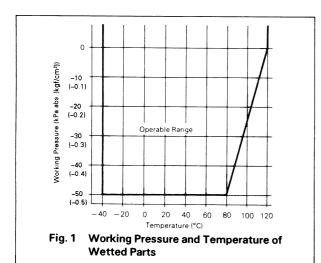
Optional Semi-standard Specifications

Item	Specifications				
(1) For vacuum use (Y23)	Y169, Y182 and Y183 are not available for Y23. [refer				
(2) SUS3Q4 bolts for meter body clamping (Y66)	Maximum working pressure: 23 MPa {230 kgf/cm²}				
(3) Corrosion-resistant and silver finish (Y138)	Corrosion resistant (acryl baking) finish (Y138A): Resistant against corrosive gases. Corrosionproof (epoxy baking) finish (Y138B): Resistant against corrosive liquids. Silver-normal (acryl baking) finish (Y138C): To prevent temperature rise of instrument caused by direct sunlight or radiation from other source of heat. Silver-corrosion-resistant (acryl baking) finish (Y138D): To prevent temperature rise the same as above, plus resistance against corrosive gases.				
(4) Damping adjustment (Y169) (continuously adjustable)	(note: silver finish is not applicable for alkaline gases.) Time constant: Minimum 0.5 sec. or less, Maximum 15 sec. or over (when KDP81 is incorporated with Y182 or Y183, the minimum time constant is 0.5) sec. or less and the maximum time constant is 3 sec. or more.				
(5) For oxygen measurement (Y182)	Measuring element material: SUS316 or SUS316L Liquid fill: Fluorine oil (specific gravity: 1.915 at 25°C) Operating temperature (fluid and ambient temperature): —10 to +60°C Wetted parts treatment: Treated for degreasing	[refer to Fig. 2]			
(6) For chlorine gas measurement (Y183)	Measuring element material: Tantalum Liquid भि: Fluorine oil (specific gravity: 1.915 at 25°C) Operating temperature (fluid and ambient temperature): —10 to +80°C Wetted parts treatment: Treated for degreasing	[refer to Fig. 2]			
(7) Output pressure gauge (Y185)	Pressure gauge (100 mm diameter)				
	OUTPUT GAUGE(\$100)				
(8) High vibration resistant type (Y188)	High vibration resistant type with dashpot				


Model Number Table Ex: KDP82-2222A1-5, 7


Base Model No.	Cove	Cover Mat'l		Wetted Parts Mat'l		Pressure		
	HP	LP	HP	LP	Air Piping Connections	unit / Output	Options	Description
KDP 81								0-25 to 0-500 kPa {0-2,500 to 0-50,000 mmH ₂ O}
KDP 82								0-2.5 to 0-53.9 kPa {0-250 to 0-5,500 mmH ₂ O}
	-1							Carbon steel (SF45A)
	-2							SUS316
_		1						Carbon steel (SF45A)
		2						SUS316
			2					SUS316 (diaphragm: SUS316L)
			3					Monel
			4					Tantalum
			8					SUS316L
				2				SUS316 (diaphragm: SUS136L)
				3				Monel
				4				Tantalum
				8				SUS316L
					Α			Rc 1/4 internal thread
					В			1/4 NPT internal therad
						1		kgf/cm² (or mmH ₂ O) / 0.2 to 1.0 kgf/cm²

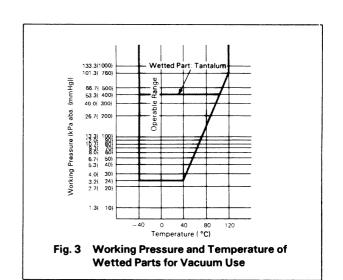
Note)
When ordering "Y" options, please write as:
KDP82Y-2222A1-5,7 (Y □).



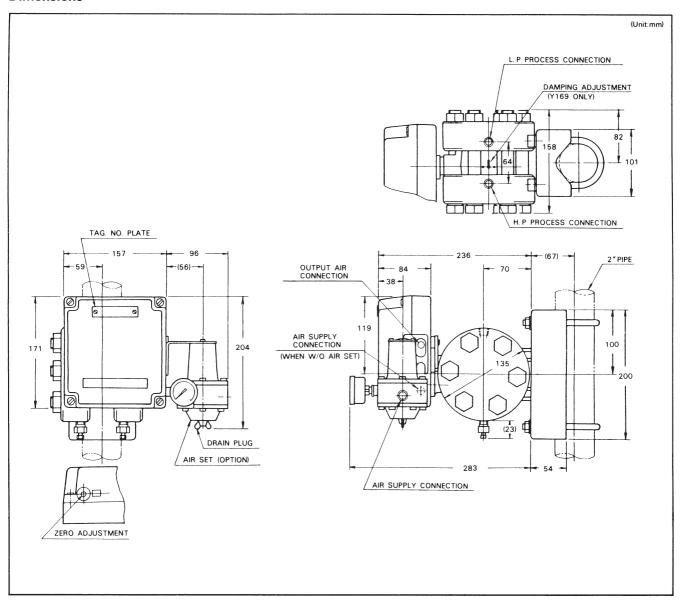
Measurement







Dimensions



Ordering Information

When ordering, please specify:

- 1) Model No.
- 2) Measuring range

Note) PREX3000 Transmitter covers a wide measuring range. At a span close to the minimum range point, however, the instrument exhibits particular characteristics. When operating the instrument at this span, refer to Instrumentation Data Sheet ID2-522-002.

- 3) Optional specification
- 4) Optional semi-standard specification

Note) For any combination of two or more Y-specification items, please consult an Azbil Corp. agent.

Reference instruction manual . . . OM2-5220-0000/ OM2-5220-1100

Please read the "Terms and Conditions" from the following URL before ordering or use: http://www.azbil.com/products/bi/order.html

Specifications are subject to change without notice.



Azbil Corporation

Advanced Automation Company

1-12-2 Kawana, Fujisawa Kanagawa 251-8522 Japan URL: http://www.azbil.com/

6th Edition: July 2012